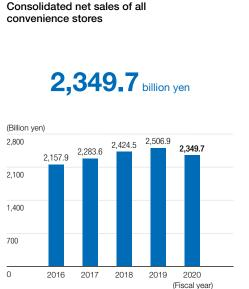
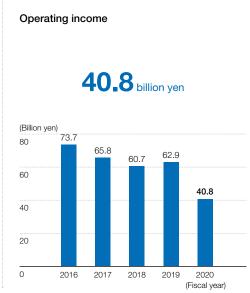
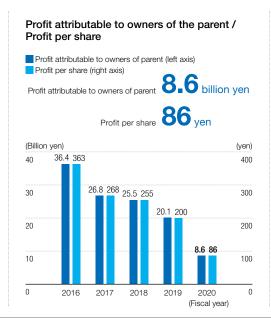
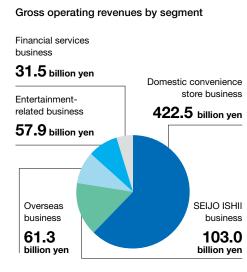
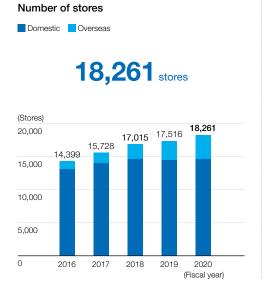
## **Financial Highlights**

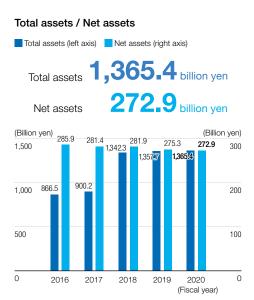




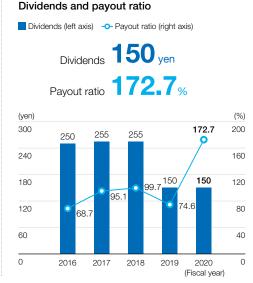










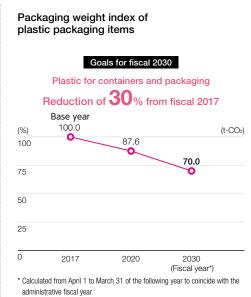


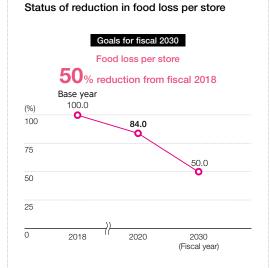
## Non-financial Highlights

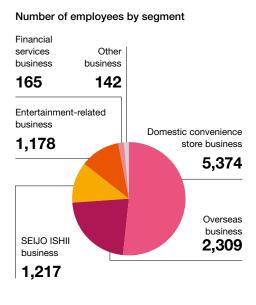
## CO<sub>2</sub> emissions per store\*1 Goals for fiscal 2030 CO<sub>2</sub> emissions per store Reduction of 50% from fiscal 2013 (t-CO<sub>2</sub>) Base year 120 101.8 74.2 80 50.9 40 2013 2020 2030 (Fiscal year\*2) \*1 CO<sub>2</sub> emissions are calculated using emissions coefficients by electricity provider

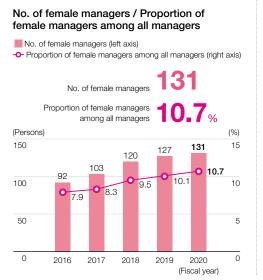
\*2 Calculated from April 1 to March 31 of the following year to coincide with the

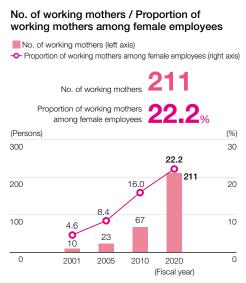
administrative fiscal year A reduction of 27.1% in fiscal 2020 compared with fiscal 2013 (The figures have been changed due to the change in the coefficient.)

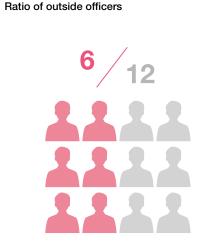


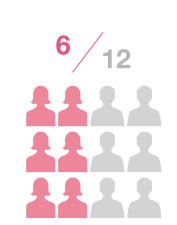












Ratio of female officers